


ATSSMGL SERIES



QUARTZ CRYSTAL W/ GROUND LEAD

FEATURES

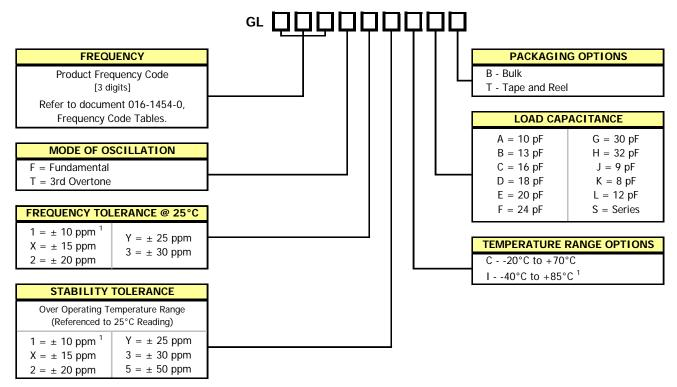
- 3rd Lead for Case Ground [HC-49/US-SM Package Type]
- Fundamental and 3rd Overtone Crystals
- Stable Frequency Over Temperature and Drive Level
- Frequency Range 3.2 64 MHz
- Frequency Tolerance, Options from ±10 ppm to ±30 ppm
- Frequency Stability, Options from \pm 10 ppm to \pm 50 ppm
- Operating Temperature, -20°C to +70°C & -40°C to +85°C Standard
- Tape & Reel Packaging Standard
- RoHS/Green Compliant (6/6)



APPLICATIONS

The ATSSMGL [Ground Lead] crystal series offers excellent long-term stability and reliability in a proven resistance-weld metal package. The excellent shock performance makes it suitable for microprocessor, telecommunication, industrial, consumer electronics and networking applications.

ORDERING INFORMATION



1] Check factory availability for "111" Tolerance/Stability/Temperature combination.

Not all performance combinations and frequencies may be available. Contact your local CTS Representative or CTS Inside Sales Representative for availability.



ATSSMGL SERIES QUARTZ CRYSTAL W/ GROUND LEAD

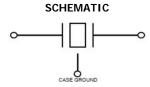
ELECTRICAL CHARACTERISTICS

	PARAMETER	VALUE	
ELECTRICAL PARAMETERS	Frequency Range	3.2 MHz to 64.0 MHz	
	Operating Mode	Fundamental or 3rd Overtone	
	Crystal Cut	AT-Cut	
	Frequency Tolerance @ +25°C *	±10, ±15, ±20, ±25, ±30 ppm	
	Frequency Stability Tolerance *	±10, ±15, ±20, ±25, ±30, ± 50 ppm	
	(Over Operating Temperature Range, Referenced to +25°C Reading)		
	Operating Temperature Range *	-20°C to +70°C and -40°C to +85°C	
	Equivalent Series Resistance	See ESR Table	
	Load Capacitance	See Ordering Information	
	Shunt Capacitance (C ₀)	7.0 pF Maximum	
	Drive Level	100 μW Typical, 1,000 μW Maximum	
	Aging @ +25°C	±3 ppm/yr Typical, ±5 ppm/yr Maximum	
	Storage Temperature Range	-40°C to +85°C	

* See Ordering Information

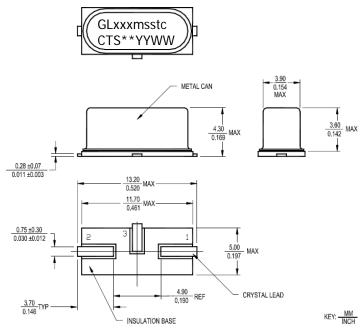
EQUIVALENT SERIES RESISTANCE TABLE

FREQUENCY RANGE	OSCILLATION MODE	ESR MAXIMUM
3.20 MHz - < 4.00 MHz	Fundamental	150 Ohms
4.00 MHz - < 5.00 MHz	Fundamental	120 Ohms
5.00 MHz - < 8.00 MHz	Fundamental	80 Ohms
8.00 MHz - < 12.00 MHz	Fundamental	60 Ohms
12.00 MHz - < 20.00 MHz	Fundamental	40 Ohms
20.00 MHz - < 30.00 MHz	Fundamental	30 Ohms
27.00 MHz - 64.00 MHz	3rd Overtone	80 Ohms



MECHANICAL SPECIFICATIONS

PACKAGE DRAWING



MARKING INFORMATION

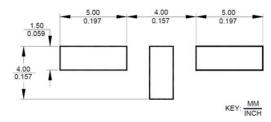
- GLxxxmsstc Truncated CTS Part Number. [Packaging code is not required in the marking.]
 a) GL – ATSSMGL platform.
 - b) xxx 3-digit Frequency Code. [Reference document 016-1454-01]
- m Operating Mode; F = fundamental, T = 3rd Overtone.
 c) sstc Tolerance, Stability, Temperature and Load Capacitance codes. Reference Ordering Information.
- 2. ** Manufacturing Site Code.
- 3. YYWW Date Code, YY year, WW week.

4. Complete CTS part number, frequency value and date code information must appear on bag and box labels.

NOTES

- 1. Lead finish (e1), SnAgCu.
- 2. Reflow conditions per JEDEC J-STD-020; 260°C maximum, 10 sec.
- 3. MSL = 1.

SUGGESTED SOLDER PAD GEOMETRY





ATSSMGL SERIES QUARTZ CRYSTAL W/ GROUND LEAD

PACKAGING INFORMATION

Tape and Reel [For Reference]

DIMENSIONS IN MILLIMETERS

